

Quadruple Operational Amplifiers

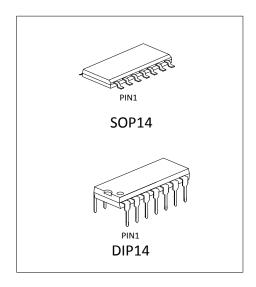
DESCRIPTION

The LM324 consists of four independent, high gain, internally frequency compensated operational amplifiers which were designed specifically to operate from a single power supply over a wide range of voltages. Operation from split power supplies is also possible and the low power supply current drain is independent of the magnitude of the power supply voltage.

Application areas include transducer amplifiers, DC gain blocks and all the conventional op amp circuits.

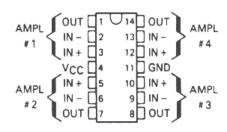
FEATURES

- Wide range of supply voltages
- Low supply current drain independent of supply voltage
- Low input biasing current
- Low input offset voltage and offset current
- Input common-mode voltage range includes ground
- Differential input voltage range equal to the power supply voltage
- DC voltage gain 100 V/ mV Typ
- Internally frequency compensation



2019 OCT

PACKAGE INFORMATION





ELECTRICAL CHARACTERISTICS

at specified free-air temperature, $V_{\text{CC}} = 5V$ (unless otherwise noted)

DADAMETED	TEGT COMPLETIONS:		LM324			
PARAMETER	TEST CONDITIONS*		MIN TYP		MAX	UNIT
V _{IO}	Vcc =5V to MAX,	25 °C		3	7	mV
Input offset voltage	$V_{IC} = V_{ICR} \text{ min},$ $V_{O}=1.4V$	Full temperature range			9	
αV _{IO} Average temperature coefficient of input offset voltage		Full temperature range		7		μV/°C
lio	Vo=1.4V	25 ° C		2	50	nA
Input offset current		Full temperature range			150	
ជl _{io} Average temperature coefficient of input offset current		Full temperature range		10		pA/°C
l _{IB}	Vo=1.4V	25 °C		-20	-250	nA
Input bias current		Full temperature range			-500	
VICR	Vcc = 5V to MAX	25 °C	0 to Vcc-1.5			V
Common-mode input voltage range		Full temperature range	0 to Vcc - 2			
Voн	$RL = 2 k\Omega$	25 °C	Vcc-1.5			V
High-level output voltage	$Vcc = MAX, R_L = 2k\Omega$	Full temperature range	26			
	Vcc = MAX, $RL = 10 kΩ$	Full temperature range	27	28		
V _{OL} Low-level output voltage	RL = 10 kΩ	Full temperature range		5	20	mV
A _{VD}	Vcc = 15 V,	25 °C	25	100		V/mV
Large-signal differential voltage amplification	Vo=1V to 11 V, $R_L \ge 2 k\Omega$	Full temperature range	15			
CMRR Common-mode rejection ratio	$Vcc = 5V \text{ to MAX},$ $V_{IC} = V_{ICR} \text{ min}$	25 °C	65	80		dB
k _{SVR} Supply voltage rejection ratio (ΔVcc/ΔV _{IO})	Vcc = 5V to MAX	25 °C	65	100		dB
Vo1/Vo2 Crosstalk attenuation	f=1kHz to 20 kHz	25 °C		120		dB
lo	Vcc = 15 V,	25 °C	-20	-30		mA
Output current	V _{ID} =1V,Vo= 0	Full temperature range	-10			
	Vcc = 15 V, V _{ID} = -1V, Vo=15V	25 °C	10	20		
		Full temperature range	5			
	V_{ID} = -1V, Vo = 200 mV	25 °C	12	30		μΑ
los Short-circuit output current	Vcc at 5 V, GND at -5V,Vo=0	25 °C		±40	±60	mA
lcc	Vo = 2.5 V, No load	Full temperature range		1.5	2.4	mA
Supply current (four amplifiers)	Vcc = MAX, Vo = 0.5Vcc, No load	Full temperature range		1.1	3]

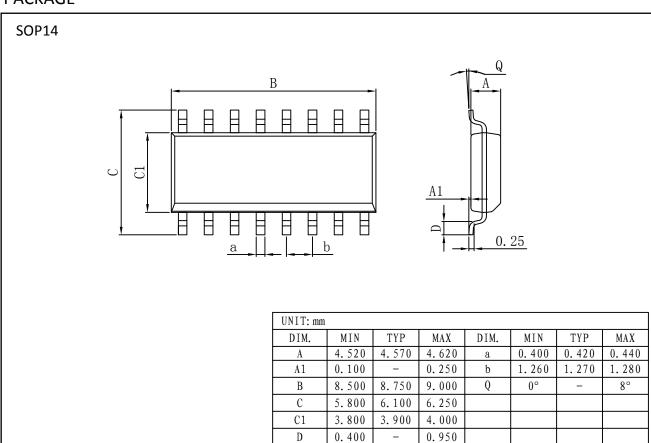
^{*} All characteristics are measured under open loop conditions with zero common-mode input voltage unless otherwise specified.

"MAX" Vcc for testing purposes is 30 V. Operating temperature -40 ÷ 85° C, MAX Junction temperature + 125°C.

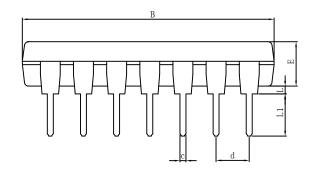
1

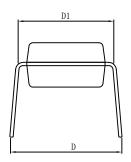


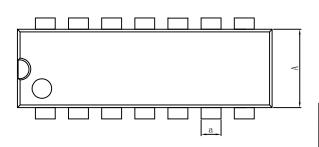
PACKAGE











UNIT: mm										
DIM.	MIN	TYP	MAX	DIM.	MIN	TYP	MAX			
A	6.100	6.300	6.680	a	1.504	1.524	1.544			
В	18.940	19.200	19.560	С	0.437	0.457	0.477			
D	8.200	8.700	9.200	d	2.530	2.540	2.550			
D1	7.42	7.62	7.82	L	0.500	1	0.800			
Е	3.100	3. 300	3.550	L1	3.000	3. 200	3.600			



Important statement:

Huaguan Semiconductor Co,Ltd. reserves the right to change the products and services provided without notice. Customers should obtain the latest relevant information before ordering, and verify the timeliness and accuracy of this information.

Customers are responsible for complying with safety standards and taking safety measures when using our products for system design and machine manufacturing to avoid potential risks that may result in personal injury or property damage.

Our products are not licensed for applications in life support, military, aerospace, etc., so we do not bear the consequences of the application of these products in these fields.

Our documentation is only permitted to be copied without any tampering with the content, so we do not accept any responsibility or liability for the altered documents.